

November 2014

BC546 / BC547 / BC548 / BC549 / BC550 NPN Epitaxial Silicon Transistor

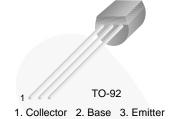
Features

• Switching and Amplifier

• High-Voltage: BC546, V_{CEO} = 65 V

• Low-Noise: BC549, BC550

• Complement to BC556, BC557, BC558, BC559, and BC560



Ordering Information

Part Number	Marking	Package	Packing Method			
BC546ABU	BC546A	TO-92 3L	Bulk			
BC546ATA	BC546A	TO-92 3L An				
BC546BTA	BC546B	TO-92 3L	Ammo			
BC546BTF	BC546B	TO-92 3L	Tape and Reel			
BC546CTA	BC546C	TO-92 3L	Ammo			
BC547ATA	BC547A	TO-92 3L	Ammo			
BC547B	BC547B	3 TO-92 3L				
BC547BBU	BC547B	7B TO-92 3L E				
BC547BTA	BC547B	47B TO-92 3L				
BC547BTF	BC547B	547B TO-92 3L Ta				
BC547CBU	BC547C	TO-92 3L	Bulk			
BC547CTA	BC547C	TO-92 3L	Ammo			
BC547CTFR	BC547C	TO-92 3L Tape				
BC548BU	BC548	TO-92 3L	Bulk			
BC548BTA	BC548B	TO-92 3L /				
BC548CTA	BC548C	TO-92 3L Amm				
BC549BTA	BC549B	TO-92 3L Ammo				
BC549BTF	BC549B	TO-92 3L Tape and Re				
BC549CTA	BC549C	TO-92 3L Ammo				
BC550CBU	BC550C	TO-92 3L	Bulk			
BC550CTA	BC550C	TO-92 3L	Ammo			

1

Absolute Maximum Ratings

Stresses exceeding the absolute maximum ratings may damage the device. The device may not function or be operable above the recommended operating conditions and stressing the parts to these levels is not recommended. In addition, extended exposure to stresses above the recommended operating conditions may affect device reliability. The absolute maximum ratings are stress ratings only. Values are at $T_A = 25^{\circ}\text{C}$ unless otherwise noted.

Symbol	Param	Value	Unit		
		BC546	80		
V_{CBO}	Collector-Base Voltage	BC547 / BC550	50	V	
		BC548 / BC549	30		
		BC546	65		
V_{CEO}	Collector-Emitter Voltage	BC547 / BC550	45	V	
		BC548 / BC549	30		
V	Emitter Page Voltage	BC546 / BC547	6	V	
V _{EBO}	Emitter-Base Voltage	BC548 / BC549 / BC550	5	V	
I _C	Collector Current (DC)		100	mA	
P _C	Collector Power Dissipation		500	mW	
T _J	Junction Temperature		150	°C	
T _{STG}	Storage Temperature Range		-65 to +150	°C	

Electrical Characteristics

Values are at $T_A = 25$ °C unless otherwise noted.

Symbol		Parameter	Conditions	Min.	Тур.	Max.	Unit				
I _{CBO}	Collector Cut-Off Current		$V_{CB} = 30 \text{ V}, I_{E} = 0$			15	nA				
h _{FE}	DC Curre	ent Gain	$V_{CE} = 5 \text{ V}, I_{C} = 2 \text{ mA}$	110		800					
\/ (cat)	Collector	-Emitter Saturation	$I_C = 10 \text{ mA}, I_B = 0.5 \text{ mA}$	10 mA, I _B = 0.5 mA							
V _{CE} (sat)	Voltage		I _C = 100 mA, I _B = 5 mA		250	600	- mV				
\/ (cat)	Baca En	eitter Saturation Voltage	$I_C = 10 \text{ mA}, I_B = 0.5 \text{ mA}$		700		m\/				
V _{BE} (sat)	Dase-Ell	nitter Saturation Voltage	I _C = 100 mA, I _B = 5 mA	- 4	900		- mV				
\/ (on)) Base-Emitter On Voltage		V _{CE} = 5 V, I _C = 2 mA	580	660	700	mV				
V _{BE} (on) Base-Emitte		iliter On voltage	V _{CE} = 5 V, I _C = 10 mA			720	T mv				
f _T	Current Gain Bandwidth Product		$V_{CE} = 5 \text{ V, } I_{C} = 10 \text{ mA,}$ f = 100 MHz		300		MHz				
C _{ob}	Output C	apacitance	V _{CB} = 10 V, I _E = 0, f = 1 MHz		3.5	6.0	pF				
C _{ib}	Input Capacitance		$V_{EB} = 0.5 \text{ V}, I_{C} = 0, f = 1 \text{ MHz}$		9		pF				
		BC546 / BC547 / BC548	$V_{CE} = 5 \text{ V}, I_{C} = 200 \mu\text{A},$		2.0	10.0					
NF	Noise	e BC549 / BC550 $f = 1 \text{ kHz}, R_G = 2 \text{ k}\Omega$			1.2	4.0	dB				
INF	Figure	BC549	$V_{CE} = 5 \text{ V}, I_{C} = 200 \mu\text{A},$		1.4	4.0	uБ				
	BC550		$R_G = 2 k\Omega$, $f = 30 \text{ to } 15000 \text{ MHz}$		1.4	3.0					

h_{FE} Classification

Classification	A	В	С		
h _{FE}	110 ~ 220	200 ~ 450	420 ~ 800		

Typical Performance Characteristics

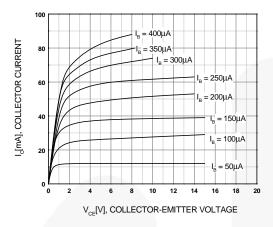


Figure 1. Static Characteristic

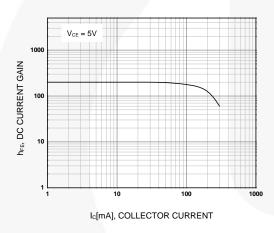


Figure 3. DC Current Gain

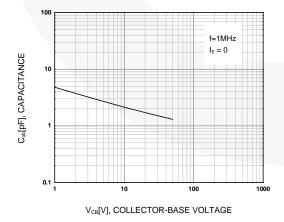


Figure 5. Output Capacitance

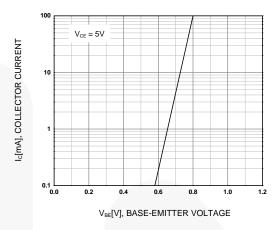


Figure 2. Transfer Characteristic

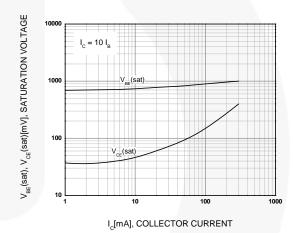


Figure 4. Base-Emitter Saturation Voltage and Collector-Emitter Saturation Voltage

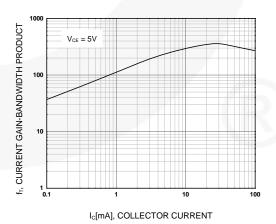
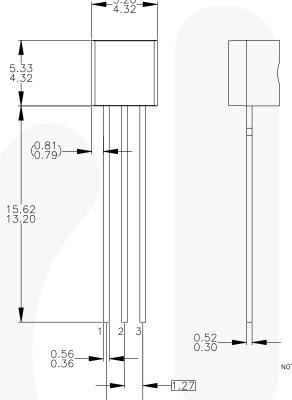


Figure 6. Current Gain Bandwidth Product

Physical Dimensions



2.54

2 3

_4.19 3.05

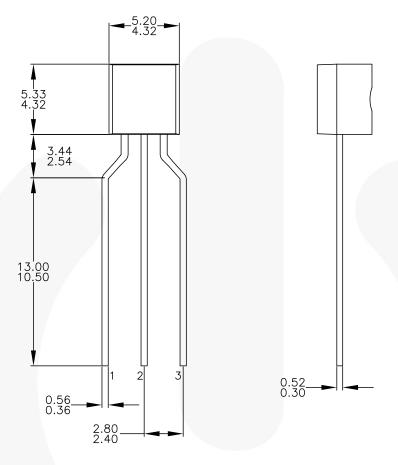
NOTES: UNLESS OTHERWISE SPECIFIED

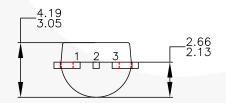
- DRAWING WITH REFERENCE TO JEDEC TO-92 RECOMMENDATIONS.
 ALL DIMENSIONS ARE IN MILLIMETERS.
 DRAWING CONFORMS TO ASME Y14.5M-1994.
 TO-92 (92,94,96,97,98) PIN CONFIGURATION:

	Z Z		92			94			96			97			98		ı
	ā	Ρ	F	М	Ρ	F	М	В	F	М	Ρ	F	М	Ρ	F	М	i
	1	Е	S	S	Ε	S	S	В	D	G	С	G	D	С	G	D	ı
	2	В	D	G	С	G	D	Ε	S	S	В	D	G	Ε	S	S	i
	3	С	G	D	В	D	G	С	G	D	Ε	S	S	В	D	G	i
66 13	LEGEND: P - BIPOLAR E - EMITTER D - DRAIN F - JFET B - BASE S - SOURCE M - DMOS C - COLLECTOR G - GATE																
		E) F)	,	PIN ARE	CO INT	NFIC ERC	GE GUR/ CHAI LEN.	ATIO NGE	N [AGL	RAI E A	N " T JI	D" FET	AND "F"	SC	UR	CE N.	"S"

Figure 7. 3-Lead, TO-92, JEDEC TO-92 Compliant Straight Lead Configuration, Bulk Type

Physical Dimensions (Continued)





NOTES: UNLESS OTHERWISE SPECIFIED

- DRAWING CONFORMS TO JEDEC MS-013, VARIATION AC. ALL DIMENSIONS ARE IN MILLIMETERS. DRAWING CONFORMS TO ASME Y14.5M-2009. DRAWING FILENAME: MKT-ZAO3FREV3. FAIRCHILD SEMICONDUCTOR.

Figure 8. 3-Lead, TO-92, Molded, 0.2 In Line Spacing Lead Form, Ammo, Tape and Reel Type





TRADEMARKS

The following includes registered and unregistered trademarks and service marks, owned by Fairchild Semiconductor and/or its global subsidiaries, and is not intended to be an exhaustive list of all such trademarks.

 AccuPower™
 F-PFS™

 Awinda®
 FRFET®

 AX-CAP®∗
 Global Power Resource

 Stock
 Stock

BitSiC™ GreenBridge™ Build it Now™ Green FPS™

Current Transfer Logic™ ISOPLANAR™
DEUXPEED® Making Small St

DEUXPEED[®] Making Small Speakers Sound Louder
Dual Cool™ and Better™

EcoSPARK® MegaBuck™
EfficientMax™ MICROCOUPLER™
ESBC™ MicroFET™
MicroPak™

MicroPak2™ Fairchild® MillerDrive™ Fairchild Semiconductor® MotionMax™ FACT Quiet Series™ MotionGrid® FACT[®] FAST® MTi[®] MTx® FastvCore™ MVN® FFTBench™ mWSaver® **FPS™**

OptoHiT™ OPTOLOGIC[®] OPTOPLANAR®

® PowerTrench® PowerXS™

Programmable Active Droop™

QFET[®]
QS™
Quiet Series™
RapidConfigure™

Saving our world, 1mW/W/kW at a time™

SignalWise™ SmartMax™ SMART START™

Solutions for Your Success™

Solutions for Yo SPM® STEALTH™ SuperFET® SuperSOT™-3 SuperSOT™-8 SupreMOS® SyncFET™ Sync-Lock™ SYSTEM GENERAL®

TinyBoost®
TinyBuck®
TinyCalc™
TinyLogic®
TINYOPTO™
TinyPower™
TinyPWM™
TinyWire™
TranSiC™

TriFault Detect™
TRUECURRENT®*

µSerDes™

SerDes"
UHC®
Ultra FRFET™
UniFET™
VCX™
VisualMax™
VoltagePlus™
XS™
Xsens™

仙童™

* Trademarks of System General Corporation, used under license by Fairchild Semiconductor.

DISCLAIMER

FAIRCHILD SEMICONDUCTOR RESERVES THE RIGHT TO MAKE CHANGES WITHOUT FURTHER NOTICE TO ANY PRODUCTS HEREIN TO IMPROVE RELIABILITY, FUNCTION, OR DESIGN. TO OBTAIN THE LATEST, MOST UP-TO-DATE DATASHEET AND PRODUCT INFORMATION, VISIT OUR WEBSITE AT http://www.fairchildsemi.com, FAIRCHILD DOES NOT ASSUME ANY LIABILITY ARISING OUT OF THE APPLICATION OR USE OF ANY PRODUCT OF CIRCUIT DESCRIBED HEREIN, NEITHER DOES IT CONVEY ANY LICENSE UNDER ITS PATENT RIGHTS, NOR THE RIGHTS OF OTHERS. THESE SPECIFICATIONS DO NOT EXPAND THE TERMS OF FAIRCHILD'S WORLDWIDE TERMS AND CONDITIONS, SPECIFICALLY THE WARRANTY THEREIN, WHICH COVERS THESE PRODUCTS.

LIFE SUPPORT POLICY

FAIRCHILD'S PRODUCTS ARE NOT AUTHORIZED FOR USE AS CRITICAL COMPONENTS IN LIFE SUPPORT DEVICES OR SYSTEMS WITHOUT THE EXPRESS WRITTEN APPROVAL OF FAIRCHILD SEMICONDUCTOR CORPORATION.

As used herein:

- Life support devices or systems are devices or systems which, (a) are intended for surgical implant into the body or (b) support or sustain life, and (c) whose failure to perform when properly used in accordance with instructions for use provided in the labeling, can be reasonably expected to result in a significant injury of the user.
- A critical component in any component of a life support, device, or system whose failure to perform can be reasonably expected to cause the failure of the life support device or system, or to affect its safety or effectiveness.

ANTI-COUNTERFEITING POLICY

Fairchild Semiconductor Corporation's Anti-Counterfeiting Policy. Fairchild's Anti-Counterfeiting Policy is also stated on our external website, www.fairchildsemi.com, under Sales Support

Counterfeiting of semiconductor parts is a growing problem in the industry. All manufacturers of semiconductor products are experiencing counterfeiting of their parts. Customers who inadvertently purchase counterfeit parts experience many problems such as loss of brand reputation, substandard performance, failed applications, and increased cost of production and manufacturing delays. Fairchild is taking strong measures to protect ourselves and our customers from the proliferation of counterfeit parts. Fairchild strongly encourages customers to purchase Fairchild parts either directly from Fairchild or from Authorized Fairchild Distributors who are listed by country on our web page cited above. Products customers buy either from Fairchild directly or from Authorized Fairchild Distributors are genuine parts, have full traceability, meet Fairchild's quality standards for handling and storage and provide access to Fairchild's full range of up-to-date technical and product information. Fairchild and our Authorized Distributors will stand behind all warranties and will appropriately address any warranty issues that may arise. Fairchild will not provide any warranty coverage or other assistance for parts bought from Unauthorized Sources. Fairchild is committed to combat this global problem and encourage our customers to do their part in stopping this practice by buying direct or from authorized distributors.

PRODUCT STATUS DEFINITIONS

Definition of Terms

Datasheet Identification	Product Status	Definition
Advance Information	Formative / In Design	Datasheet contains the design specifications for product development. Specifications may change in any manner without notice.
Preliminary	First Production	Datasheet contains preliminary data; supplementary data will be published at a later date. Fairchild Semiconductor reserves the right to make changes at any time without notice to improve design.
No Identification Needed	Full Production	Datasheet contains final specifications. Fairchild Semiconductor reserves the right to make changes at any time without notice to improve the design.
Obsolete	Not In Production	Datasheet contains specifications on a product that is discontinued by Fairchild Semiconductor. The datasheet is for reference information only.

Rev. 172

Mouser Electronics

Authorized Distributor

Click to View Pricing, Inventory, Delivery & Lifecycle Information:

Fairchild Semiconductor:

BC547CBU BC547BTA BC547BTF BC547BBU BC547CTFR BC547ATA BC547CTA BC547B